

Welcome to Haddenham Community Junior School

"Dare to fall, learn to fly."



Our Year 3 Family







Mrs Tibbs







Mr Gore



My favourite colours are:

blue and green



I love crisps!

Especially chilli

flavoured—I can eat a whole family bag!

My favourite animal is:

A red panda—they look so cute!



If I could travel anywhere in the world I would visit:

Japan to ski and relax in the beautiful mountains.



- I'm really good at:
- Recognizing flags and capital cities of countries
 - Doodling!

I would like to get better at:

Eating healthily!

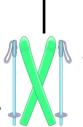


My favourite subjects to teach are:

PE , Spanish and Maths!



Skiing and Spanish!





Next year in Year 3, I am looking forward to:

- Meeting new children
- * Making stone age woolly mammoths!



Mrs Tibbs

My favourite colour is yellow- the colour of sunflowers and

bananas!



My favourite animal is a guinea pig. My guinea pig is called Humpty and he is 5.

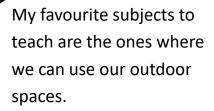
And the second

I'd like to get better at sawing in DT and remembering where I put things!



If I could travel anywhere, I would travel to Barcelona to see all the beautiful buildings!

Next year we are looking forward to meeting you all and having lots of fun!





Mrs O'Keeffe

Some of my favourite foods include:

- Thai food. I've visited Thailand a few times and Thai green curry is my favourite!
- Crisps any flavour...I just love them!
- It's a cup of tea and a biscuit that makes me most happy!





I Love cats! I

love my Persian cat. His name is Teddy and he's very special as he doesn't have a tail!

UNIOR SCHOO

I also love big cats, especially the Bengal Tiger!





My favourite subjects are:

- Literacy because I love writing and reading stories. With a good story you can become anything or go anywhere!
- I love drama. I have played a big part in putting on the school productions at HCJS in the past.
- Art—I find drawing and being creative so relaxing.

As well as being your teacher, I also have the role of being the Literacy lead in the school.

I enjoy this role as I have a passion for story telling and books

I love to read a book and learn about new things or escape into a new world that's full of surprises.

One of my favourite past times is browsing through my favourite book shop, looking at the beautiful covers and reading the blurb of different tales.



I dream about visiting as many places in the world as I can!

I have already travelled to the Far East, The Maldives, Mexico and many places in Europe. I hope to one day go to America. I would love to go to Nashville and try line dancing!



I'm looking forward to meeting you all and getting to know you.

We are going to have a great year filled with lots of fun!

Mr George



My favourite colour is baby blue like the sky on a clear day.. Although I do like all pastel colours.

I am really good at:

Football—I used to be a goalkeeper.

Being caring, supporting others and finding solutions.



My favourite animal is a penguin, as you will be able to tell when you walk into my classroom.



I find difficult:

Spelling words, Reading in publish and playing musical instruments.

My favourite food is Chinese or a juicy burger. I love strawberries and melon but a bourbon biscuit my weakness.



Next year, I am looking forward to meeting new children and having fun and hopefully singing some songs together. If I could travel anywhere, I would travel back to Menorca, Spain where I spent every summer in my childhood.



My favourite subjects are:

PE- especially football and cricket.

Maths-I just like numbers.



Our School Values



"Values are principles that guide our thinking and behaviour."

What appears to be missing from many communities such as schools, families and businesses is a shared common vocabulary, based on universal positive human values, which can provide a sense of direction and vision about how to create a flourishing society. (*Dr Neil Hawkes* 2014)

The Values based Education (VbE) work here at Haddenham Community Junior School aims to achieve exactly that ...create a flourishing *school* community. It provides a framework for enabling our pupils to become thinking, self-responsible and caring citizens. VbE is a collaborative approach that encourages self-responsibility and positive relationships. At HCJS it is our aim to raise standards by promoting a school ethos which is underpinned by core values. These values support the development of the whole child as a reflective learner within a calm, caring, happy and purposeful atmosphere.

Values are principles that guide behaviour. At HCJS, adults are encouraged to model values and to give time for reflective practices. We believe that this empowers individuals to be effective learners and good citizens.

Our Values

We have four core school values that will guide children's choices, behaviour and learning. These values are the basis of all our other values teaching and will help children understand that all the values we teach and promote are interconnected.

Our core values are:

- Respect
- Resilience
- Empathy
- Reflection

Our Ethical Vocabulary

Each core value is linked to a number of other values (19 in total). We take one each month, continuing until all are covered, at which point we start again. Each value is introduced to the students in a variety of ways, repetitively through the whole of the school system. Typically, they will be integrated within assemblies, lessons, art, exercise, playtime, prize giving. Posters will be drawn and put on walls and the entrances. The key messages are explicit and continually reinforced throughout the month. Through this process, the students (and adults) establish what we refer to as an Ethical Vocabulary. This vocabulary is key to the creation of a strong learning environment that enhances academic achievement and develops pupils social and relationship skills that last throughout their lives.

RESPECT	RESILIENCE	EMPATHY	REFLECTION
Stewardship	Creativity	Co-Operation	Gratitude
Courtesy	Positivity	Humility	Patience
Tolerance	Courage	Kindness	Peace
Friendship	Commitment	Compassion	Diligence
Responsibility	Adaptability		Integrity

Our School Rules





"Be READY, be RESPECTFUL & be SAFE".

We believe our pupils can use these simple words to help them in school and to understand what excellent behaviour may look like when they are ready, respectful and safe.

Below is some exemplification of what this might be:

We are **READY** to learn – We arrive at school on time. We have the correct uniform and PE kit. We have our equipment ready. We show that we are listening and our minds are ready to try our very best.

We are **RESPECTFUL** – We listen when others speak and we respect the property of our friends and the school. We respect that other people have different ideas, beliefs and backgrounds to our own. We respect that people may look different and have different needs but we all feel the same emotions. We respect the law and the rules of school and society.

We are **SAFE** – We move around school in a safe manner. We follow instructions to keep ourselves safe. We use equipment safely. We stay safe online and make safe choices in our community.



Choice and Consequence

We believe in clear choice and consequence at HCJS.

We adopt a restorative approach to teaching behaviour.

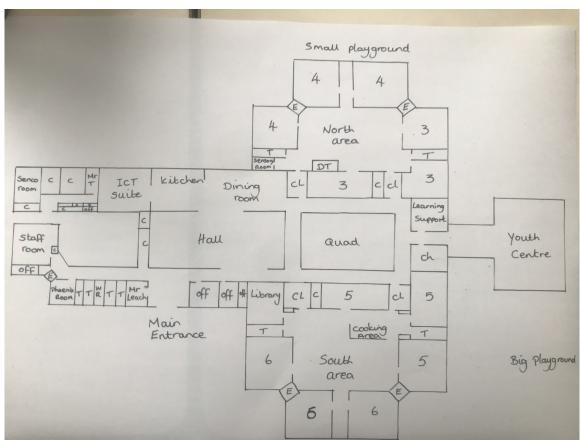
We believe in teaching behaviour choices

We believe all behaviour is communication

Please see our behaviour and relationships policy on website

Our School Map







Our Classes



At HCJS there are 3 classes per year group. Year 3 is made up of 3GT, 3OK and 3G You have already met each of the teachers, so lets have a look inside the classrooms.



Our Routines and Equipment



• In the morning, between 8:40 and 8:55, we enter the school site via the small black gate near the blue school signs. We walk around to the MUGA. Year 3 or 4 teachers will be there to greet the children. The whistle goes at 8:55 and children line up and enter the building for learning. We offer a soft start so some children may choose to come straight into school. The expectation is quiet reading or quiet drawing, whilst staff prepared for the days learning.



- When we enter the school building, we go straight to our lockers where we put our coats and bags. Our PE kits live there too!
- If you bring a lunchbox from home, then you put it on the trolley near your classroom and you take your water bottle into your classroom. Please name and label all items.
- Some classes have drawers under tables some have pouches on chairs. If you look carefully, you will see them in the picture. Your drawer/pouch will hold your whiteboard, board pen and wipe, a maths resource wallet, headphones, reading book and pencil case. Please bring small pencil cases/headphones so they can fit.
- Pencil cases should be small and simple!
 They should contain 2 writing pencils, a blue writing pen, a rubber, a pair of scissors, a pink polishing pen, a small ruler and a glue stick. More information regarding equipment will be given during the Parent Meeting.



Our Routines and Equipment 2



- Headphones are another essential piece of equipment! We are very lucky to have the use of iPads on a daily basis for core skills learning, so you will need a small, inexpensive set of named headphones to hear instructions given from set programs.
- During break we have an opportunity to have a snack brought from home; this must be a vegetable or a piece of fruit.
- When it's lunch time we wash our hands and walk to the dining hall where we queue for school lunches or go through to the hall with our packed lunches.
- Every day, at hometime we need to make sure that we take our coats, water bottles, lunch boxes and reading books home.
- Reading is the window to the world. We ask that Reading books and reading records come to be in school EVERY day.







Our Learning Areas



We are very lucky to have a large and vibrant school campus. Some of the learning areas you will be using next year include: the STEM room, the North Shared Area, the Hall and Community Hall, the Quad, and the Outdoor Classroom to name a few. Here are some pictures of some key learning areas.



The North Area:

A shared area used for a range of activities from small group work to art and DT projects. This is home to our new year 3 and 4 library. You'll be some of first children to use it!





The School Library

A place to log books in and out. There are lots of books that link to our topics. Mainly used by the upper school but we do get access.





Our Outdoor Classroom:

Just on the edge of our small woodland area, within our school grounds, lies our new outdoor classroom. At HCJS, all children will have an opportunity to learn outside the classroom and utilise this new resource.

We are passionate about inclusion and meeting the needs of our pupils. If parents have any queries relating to SEND or Pastoral Provision please contact Claire McMahon at senco@haddenhamjun.co.uk or through the main office.









Our STEM Room



Our Hall

This is the hall. PE, assemblies, plays and special learning days take place here.

The Quad:

An outdoor space, at the heart of our school. We use this space for outdoor learning and small group work. Recently we have built a new pavilion in the middle for quiet reading and learning outside the classroom. Year 6 have the privilege to eat lunch here too.





The Lunch Hall:



Our School Day



Below is an example timetable of a school day at HCJS.

8:40 — Gates open for children and families to drop off

8:55— Whistle blows for school entry

9:00 — Register and Assembly

9:25— 10:25— Learning Time

10:25-10:40 Break

10:40—12:15 Learning Time

12:15—1:15 Lunch Time

1:15—3:15 - Learning Time

3:15-3:25-Story

3:25—Pick up from front playground



Pick up and Drop off:

As a year 3 team, we are very aware that moving up to HCJS is a big step for your children and drop off can be stressful for both child and parent, therefore we do encourage, for the first week, that parents bring children through to MUGA (see map) and are welcome to stay until the whistle blows. We as a school we walk in calmly at 8:55.

However saying goodbyes at the main school gate is our usual expectations. A staff member if always around to meet and greet on the main gate. We would encourage you to build your child's confidence so that they are happy to come in unaccompanied by the end of September.

At 3:25 the class teacher will bring the children to the front playground for pick up. The child at the front of the line will, alongside their teacher, look for a parent before being allowed to go.

Our Houses



We have 4 houses at Haddenham Junior School. These are named after places close to Haddenham.

Buckingham: the county town of Buckinghamshire

Chiltern: named after the Chiltern Hills around us,

Vale: Haddenham is in the Vale of Aylesbury

Ridgeway: Britain's oldest road and which winds through Buckinghamshire.

The Houses have colours, and these are:

Buckingham Ridgeway

Chiltern Vale

- When you join the school you will be put into a house. If you have a brother or sister already at the school you will be put into the same house. You will wear the colours of your house as your PE kit and you might work with other people in your house in different lessons.
- You can earn points for your house! These are called Dojos, and your teachers might give them to you for trying really hard, or for being kind, for fantastic work, or for other great things that you do!
- Each House has a Year 6 House Captain and Deputy House Captain. There are also Sports Captains who represent the Houses on Sports Day and at other times.
- Another way that we celebrate at school is with our Learner of the Week Assembly.

Each week your teacher will choose a Learner of the Week and they will be given a certificate and a big clap in assembly.



Our Playtimes



At HCJS we have a terrific outdoor play area. Lots of space for outdoor games, play, and adventures. We have 2 play areas, 1 indoor zones in the youth centre, a small forested area and 2 large grass fields, a quiet zone, pond area, a wild habitat, a Multi Use Games Area (MUGA), a climbing wall, an assault course, basketball hoops and target walls. Our trained play leaders also set up and facilitate games in different zones on the playgrounds.

The MUGA is timetable as follows.

- Monday—year 3
- Tuesday year 4
- Wednesday year 5
- Thursday Year 6
- Friday—Girls Only

There are friendship benches dotted around the school, as well as Year 6 play leader to facilitate games for the younger children. We also have trained peer mentors and a dedicated peer mentor room in the Youth Centre. To help children with play, conflicts, getting on and falling out or discussion worries and fears.

In the first few weeks, we usually suggest Year 3 pupils play and socialise on the back playground and field before getting more comfortable and exploring the wider playground.

Our Play Spaces



The MUGA:

The Multi Use Games Area is a large space used for PE and playtimes. Check the rota each week for Year 3's day.



The Mini MUGA and Outdoor Gym:

The mini MUGA and Outdoor Gym area spaces on the back playground. Our Year 6 Play leaders lead games here for you to join in with.









The Climbing Wall and Tyres:

Check the playtime rota for when it's Years 3's time on these.



The Playground:

On the playground we have a range of play equipment for you to enjoy, including basketball hoops, football goals and table tennis tables. We also have quiet spots and benches dotted around the playground if you need a rest or a chill out.







Year 6 Peer mentors:

Next year will be our 4th year of running a successful Peer Mentor programme at HCJS. We run it in association with the mental health charity, Buckinghamshire Mind. Each year 15 new peer mentors are chosen from year 5 and undergo a day's training with Buckinghamshire Mind on issues around mental health, safeguarding and confidentiality. They are then active in their role when they move into year 6. They act as playground buddies, supporting children on the playground. They also offer a drop in service at least twice a week where children can go for additional support or someone to talk to. We are very proud of the work they do in our school.





Our Wildlife Area:

We have a pond, Bug Hotel, Insect Inn and the Mini Beast Manor in our Wildlife Area. You'll get lots of opportunities for outside learning.





Our Home and Online Learning



Here at HCJS, we have a vast and varied range of home and online learning tools. By the end of Year 3, we aim for children to be able to use the Google Classroom and aim for the children to have begun to establish some independent learning behaviours.

Homework:

This year we would like to approach homework with a creative and child led focus. Homework will be either longer term structured projects or a choice from a termly homework grid. More information on this will be given at the "Meet the Teacher" session in September. This will be combined with work from our online learning platforms.

Online learning platform:

- TT Rockstars; a fun and engaging times table program
- My Maths, Maths lessons online that supplements lessons
- Spelling Shed; a fun and engaging spelling program
- Class Dojo; a positive behaviour management tool
- Google Classroom; an online learning platform which we use for homework and collaborative learning.

Other Online Communications

- School Twitters accounts @HcjsHeadteacher @HCJSsports @HCJPTA
- School Website www.haddenhamjun.co.uk
- WEDUC— Our parent teacher school communication App

Our Wrap Around Care



W.A.S.P.S (Wychert After Schools Play Scheme)

A wrap around care provision ran on the Haddenham Community Infants School Site. Children from HCJS are picked up from the North Area at the end of school and walked across to WASPS.

Happy Hedgehogs

A wrap around care provision ran out of Haddenham St Mary's. Children are collected by Happy Hedgehogs staff at the end of the day in the playground.

Clubs

sign up.

We offer a range of clubs through-out the year, such as Oxford United football, STEM, Science, Dance, Tennis, Gymnastics, Little Voices, Choir and Art club. The office send out information each term for you to